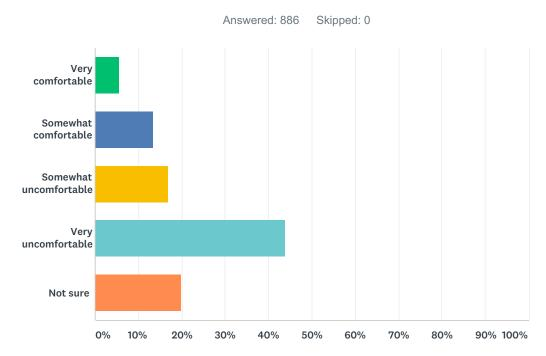
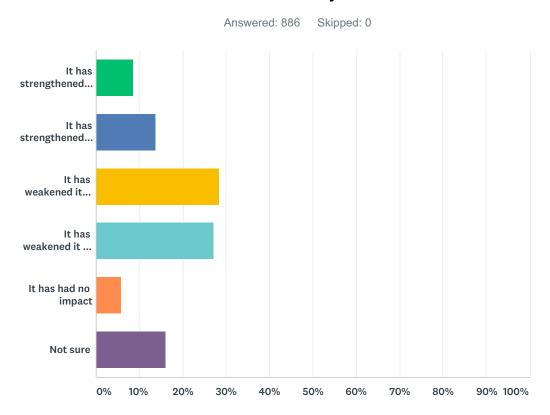
Q1 If you were getting paid for something, how comfortable would you be in getting paid in a cryptocurrency such as Bitcoin?



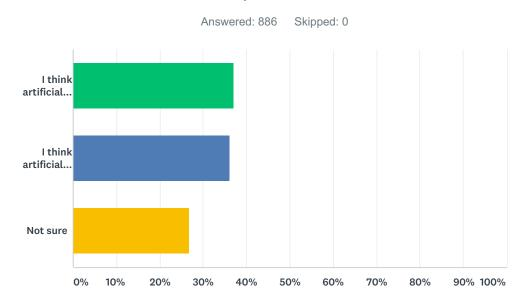
| ANSWER CHOICES | RESPONSES | |
|------------------------|-----------|-----|
| Very comfortable | 5.64% | 50 |
| Somewhat comfortable | 13.43% | 119 |
| Somewhat uncomfortable | 17.04% | 151 |
| Very uncomfortable | 43.91% | 389 |
| Not sure | 19.98% | 177 |
| TOTAL | | 886 |

Q2 The Internet remains a forum for people to share ideas and opinions. But over the last couple of years, it also has been under scrutiny for socalled Fake News, questions of manipulation of the 2016 election and polarizing opinions. In your opinion, what impact has the Internet had on democracy?

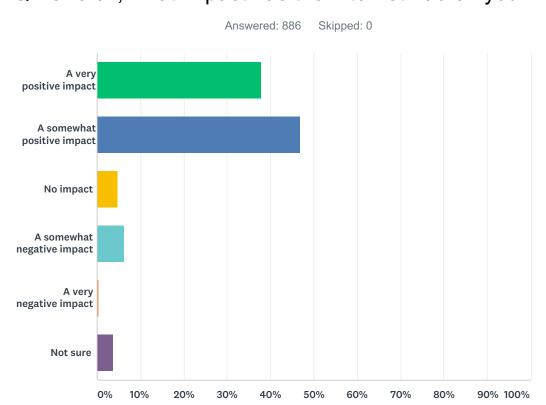


| ANSWER CHOICES | RESPONSES | |
|---------------------------------|-----------|-----|
| It has strengthened it a lot | 8.58% | 76 |
| It has strengthened it somewhat | 13.88% | 123 |
| It has weakened it somewhat | 28.56% | 253 |
| It has weakened it a lot | 27.20% | 241 |
| It has had no impact | 5.76% | 51 |
| Not sure | 16.03% | 142 |
| TOTAL | | 886 |

Q3 One aspect of artificial intelligence is the creation of smart virtual assistants that help individuals with their daily tasks (far beyond what we have today). When you think of how artificial intelligence and virtual assistants, which of the following statements comes closest to your opinion.



| ANSWER CHOICES | RESPON | SES |
|--|--------|-----|
| I think artificial intelligence and virtual assistants will benefit me by making my life and work easier, helping me make decisions and connecting me to people and things that matter | 37.13% | 329 |
| I think artificial intelligence and virtual assistants will harm me by creating security and privacy issues in my life and work | 36.12% | 320 |
| Not sure | 26.75% | 237 |
| TOTAL | | 886 |



| ANSWER CHOICES | RESPONSES | |
|----------------------------|-----------|-----|
| A very positive impact | 37.92% 3 | 336 |
| A somewhat positive impact | 46.84% 4 | 115 |
| No impact | 4.74% | 42 |
| A somewhat negative impact | 6.32% | 56 |
| A very negative impact | 0.45% | 4 |
| Not sure | 3.72% | 33 |
| TOTAL | 8 | 386 |

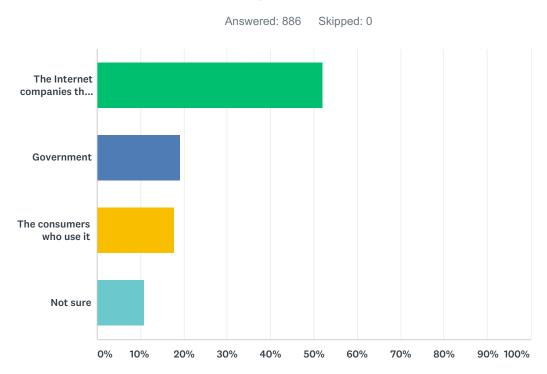
Q4 Overall, what impact has the Internet had on your life?

Q5 When thinking about cyber security, can we collectively protect the Internet from most cyber attacks and vulnerabilities or will the Internet continue to be plagued by breaches and vulnerabilities?

Answered: 886 Skipped: 0

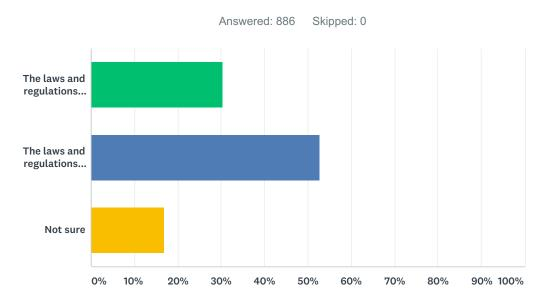
| ANSWER CHOICES | RESPON | SES |
|--|--------|-----|
| While there will always be isolated incidents, we can collectively make the Internet protected from most cyber attacks | 42.66% | 378 |
| While we can stop some incidents, the Internet cannot be protected from most cyber attacks. | 47.86% | 424 |
| Not sure | 25.85% | 229 |

Q6 Which entity has the most responsibility to keep the Internet protected from cyber attacks?

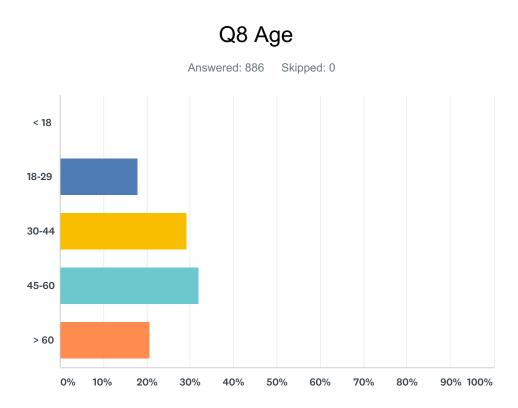


| ANSWER CHOICES | RESPONSES | |
|--|-----------|-----|
| The Internet companies that offer goods and services | 52.14% | 462 |
| Government | 19.19% | 170 |
| The consumers who use it | 17.83% | 158 |
| Not sure | 10.84% | 96 |
| TOTAL | | 886 |

Q7 Internet policy issues have been at the forefront of news, from cyber breaches to Net Neutrality to privacy issues. When you look at the laws and regulations that govern the Internet and its activities, which of the following best reflects your opinion.

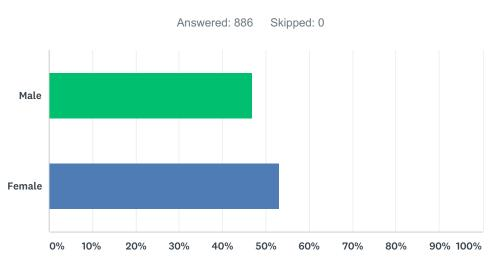


| ANSWER CHOICES | RESPON | ISES |
|---|--------|------|
| The laws and regulations that we have today are a solid foundation for dealing with the issues that arise due to the Internet. We should keep them and build on them | 30.36% | 269 |
| The laws and regulations that we have today aren't working to deal with the issues that arise due to the Internet. We should rethink the laws and regulations and change them to reflect a changing world | 52.71% | 467 |
| Not sure | 16.93% | 150 |
| TOTAL | | 886 |

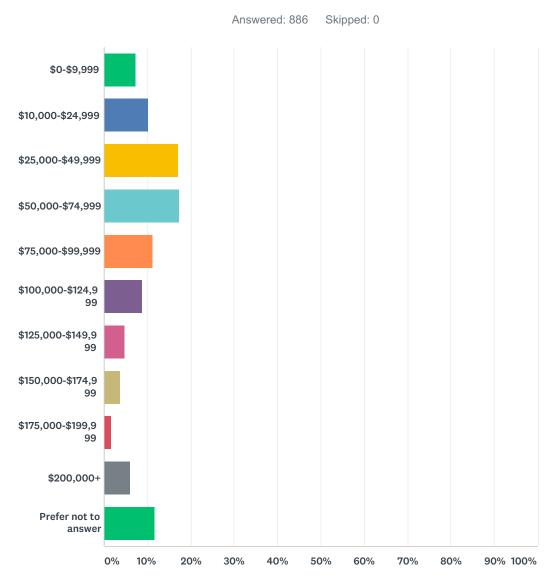


| ANSWER CHOICES | RESPONSES | |
|----------------|-----------|----|
| < 18 | 0.00% | 0 |
| 18-29 | 18.06% 1 | 60 |
| 30-44 | 29.23% 2 | 59 |
| 45-60 | 31.94% 2 | 83 |
| > 60 | 20.77% 1 | 84 |
| TOTAL | 8 | 86 |

Q9 Gender



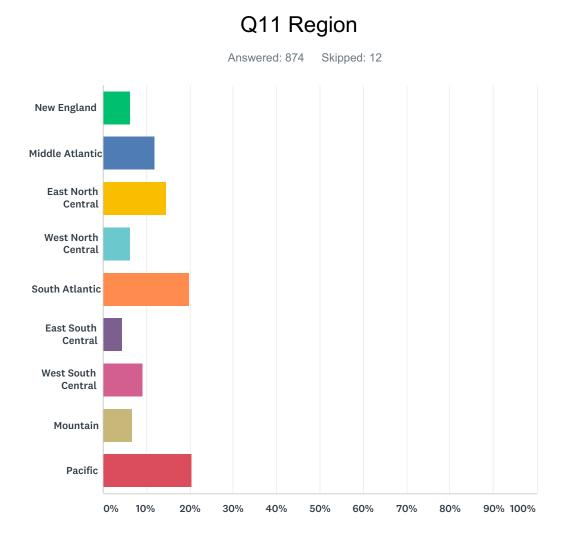
| ANSWER CHOICES | RESPONSES | |
|----------------|-----------|-----|
| Male | 46.95% | 416 |
| Female | 53.05% | 470 |
| TOTAL | | 886 |



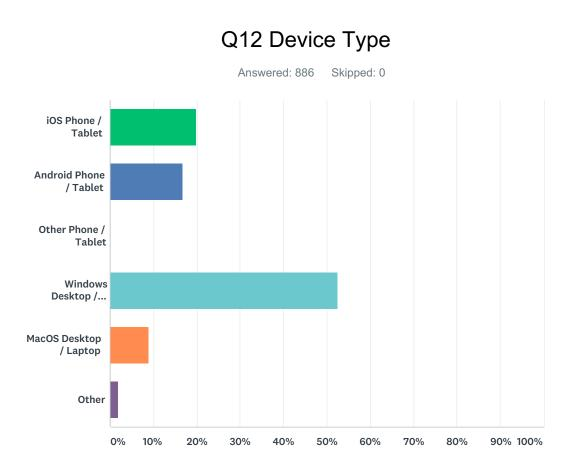
| ANSWER CHOICES | RESPONSES | |
|---------------------|-----------|-----|
| \$0-\$9,999 | 7.34% | 65 |
| \$10,000-\$24,999 | 10.16% | 90 |
| \$25,000-\$49,999 | 17.16% | 152 |
| \$50,000-\$74,999 | 17.38% | 154 |
| \$75,000-\$99,999 | 11.29% | 100 |
| \$100,000-\$124,999 | 8.69% | 77 |
| \$125,000-\$149,999 | 4.85% | 43 |
| \$150,000-\$174,999 | 3.84% | 34 |
| \$175,000-\$199,999 | 1.58% | 14 |
| \$200,000+ | 5.98% | 53 |

Q10 Household Income

| Prefer not to answer | 11.74% | 104 |
|----------------------|--------|-----|
| TOTAL | | 886 |
| | | |



| ANSWER CHOICES | RESPONSES | |
|--------------------|-----------|-----|
| New England | 6.18% | 54 |
| Middle Atlantic | 12.01% | 105 |
| East North Central | 14.65% | 128 |
| West North Central | 6.29% | 55 |
| South Atlantic | 19.91% | 174 |
| East South Central | 4.46% | 39 |
| West South Central | 9.27% | 81 |
| Mountain | 6.64% | 58 |
| Pacific | 20.59% | 180 |
| TOTAL | | 874 |



| ANSWER CHOICES | RESPONSES | |
|--------------------------|-----------|-----|
| iOS Phone / Tablet | 19.86% | 176 |
| Android Phone / Tablet | 16.70% | 148 |
| Other Phone / Tablet | 0.00% | 0 |
| Windows Desktop / Laptop | 52.60% | 466 |
| MacOS Desktop / Laptop | 8.92% | 79 |
| Other | 1.92% | 17 |
| TOTAL | | 886 |